# Analyze, visualize, and ... itemize: Tax policy analysis with Tax-Cruncher

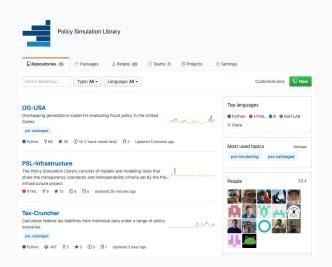
September 23, 2019 Peter Metz

### Agenda

- 1. Policy Simulation Library (PSL)
- 2. What is Tax-Cruncher?
- 3. Web application demo
- 4. Python API overview
- 5. Getting started

### **Policy Simulation Library**

- Open source ecosystem
- Policy modeling community

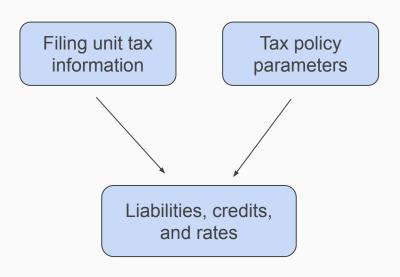




Geena Kim, CBO economist, presenting HISIM2

### Tax-Cruncher

- Open source software for analyzing how tax policy affects household finances
- Calculates individual income and payroll tax liabilities for any year between 2013 and 2028
- Design your own tax reform using over two hundred parametrized features of the US tax code



### **Tax-Cruncher Interfaces**

- Web application
  - No programming knowledge necessary
  - Generate tables and interactive charts
- Python API
  - Broader capabilities
  - Greater flexibility

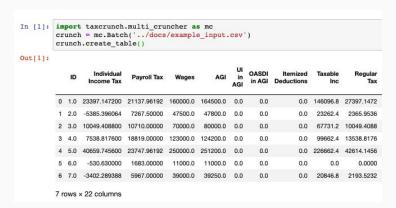
## Web application demo

https://compute.studio/PSLmodels/Tax-Cruncher/

### Python API Overview

- Analyze multiple households at a time
- Create custom output
- Compare two reforms

https://github.com/PSLmodels/Tax-Cruncher



2026 TCJA Extension Tax Cuts by Income and Demographics						
Single			Married			
0 Kids	1 Kid	0 Kids	1 Kid	2 Kids	3 Kids	
\$0	\$0	\$0	-\$125	-\$75	-\$75	
-\$167	-\$167	\$0	-\$600	-\$625	-\$75	
-\$685	-\$685	-\$334	-\$844	-\$1,354	-\$1,813	
-\$1,434	-\$1,434	-\$770	-\$1,035	-\$1,299	-\$1,686	
-\$2,656	-\$2,656	-\$1,970	-\$2,235	-\$2,499	-\$2,764	
-\$6,188	-\$6,188	-\$5,313	-\$6,088	-\$6,863	-\$7,638	
\$374	\$374	-\$20,825	-\$20,825	-\$20,825	-\$21,825	
	0 Kids \$0 -\$167 -\$685 -\$1,434 -\$2,656 -\$6,188	0 Kids 1 Kid \$0 \$0 -\$167 -\$167 -\$685 -\$685 -\$1,434 -\$1,434 -\$2,656 -\$2,656 -\$6,188 -\$6,188	0 Kids 1 Kid 0 Kids   \$0 \$0 \$0   -\$167 -\$167 \$0   -\$685 -\$685 -\$334   -\$1,434 -\$1,434 -\$770   -\$2,656 -\$1,970 -\$6,188   -\$6,188 -\$5,313	0 Kids 1 Kid 0 Kids 1 Kid   \$0 \$0 -\$125   -\$167 \$0 -\$600   -\$685 -\$685 -\$334 -\$844   -\$1,434 -\$1,434 -\$770 -\$1,035   -\$2,656 -\$2,656 -\$1,970 -\$2,235   -\$6,188 -\$6,188 -\$5,313 -\$6,088	0 Kids 1 Kid 0 Kids 1 Kid 2 Kids   \$0 \$0 \$0 -\$125 -\$75   -\$167 \$0 -\$600 -\$625   -\$685 -\$685 -\$334 -\$844 -\$1,354   -\$1,434 -\$1,434 -\$770 -\$1,035 -\$1,299   -\$2,656 -\$2,656 -\$1,970 -\$2,235 -\$2,499   -\$6,188 -\$6,188 -\$5,313 -\$6,088 -\$6,863	

### **Getting Started**

### Open source ecosystem

- Open Source Policy Center
- Policy Simulation Library





#### Tax-Cruncher

- <u>GitHub</u>
- <u>Compute Studio</u> (web application)



